2012-13 School Quality Snapshot

Westlake Hills Elementary

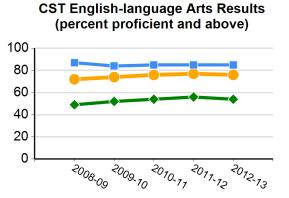
Conejo Valley Unified

3333 Medicine Bow Ct., Westlake Village, CA 91362

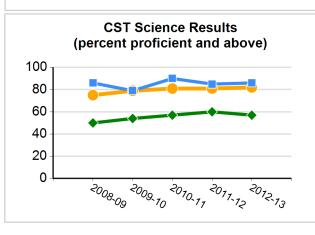
Grades Offered: K-5 Enrollment: 550 Charter: No

Title I Funded: No

CDS Code: 56-73759-6093181



CST Mathematics Results (percent proficient and above)				
100 7	_			
80 -				
60 -				
40 -	*			
20 -				
0 -	2. 2. 2. 2. 2.			
	2008.00 2009.70 2070.77 2077.72 2072.73			



California's Academic Performance Index (API)		
2013 Growth API	925	
Growth from Prior to Current Year	8	
Met Schoolwide Growth Target	Yes	
All Student Groups Met Target	Yes	
2012 Base API State Rank	9	
2012 Base API Similar Schools Rank	2	
API Subgroup Performance - 2013 API Growth		

	Met Target	Growth
African American or Black		
American Indian or Alaska Native		
Asian		
Filipino		
Hispanic or Latino		
Native Hawaiian or Pacific Islander		
White	Yes	2
Two or More Races		
English Learners		
Socioeconomically Disadvantaged		
Students with Disabilities		
Green = Student group met targe	t	

Red = Student group did not meet target

Blue = Student group is not numerically significant

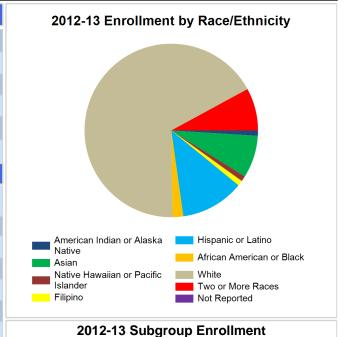
-- = Not enough students to report

CHART LEGEND:

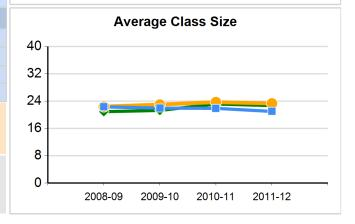


CST: CA Standards Test CDS: County-district-school

School and/or district information will not be displayed when data are not available or when data are representing fewer than 11 students.



English Learners 10% Socioeconomically Disadvantaged 13% Students with Disabilities 9%



STATE OF CALIFORNIA

2012-13 School Quality Snapshot

Westlake Hills Elementary

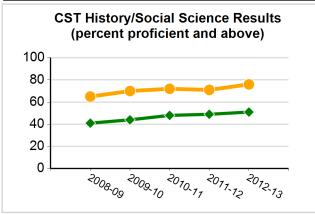
Conejo Valley Unified

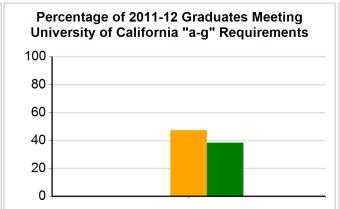
3333 Medicine Bow Ct., Westlake Village, CA 91362

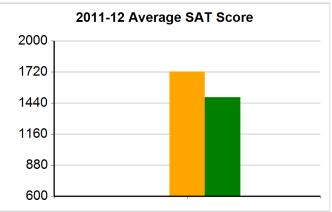
Grades Offered: K-5 Enrollment: 550 Charter: No

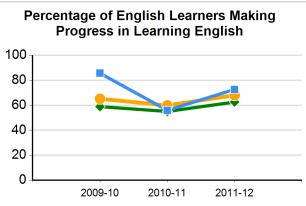
Title I Funded: No

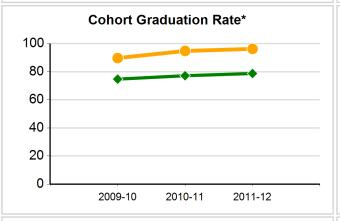
CDS Code: 56-73759-6093181

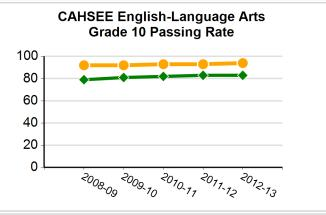


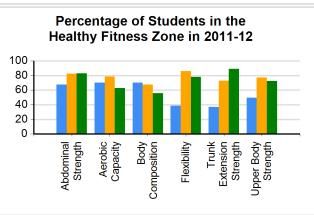





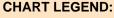










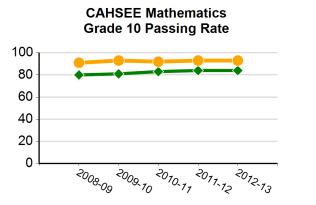




* Only three years of data are available

CAHSEE: CA High School Exit Examination **CST**: CA Standards Test

School and/or district information will not be displayed when data are not available or when data are representing fewer than 11 students.



California Department of Education Report (v2.a) Generated: September 20, 2013 Tom Torlakson
State Superintendent of Public Instruction

Please visit the following Web page for more information: http://www.cde.ca.gov/snapshot/